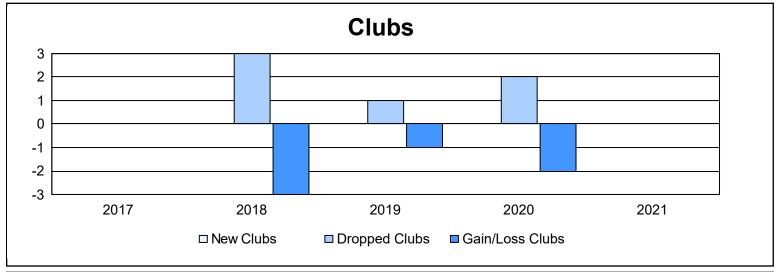
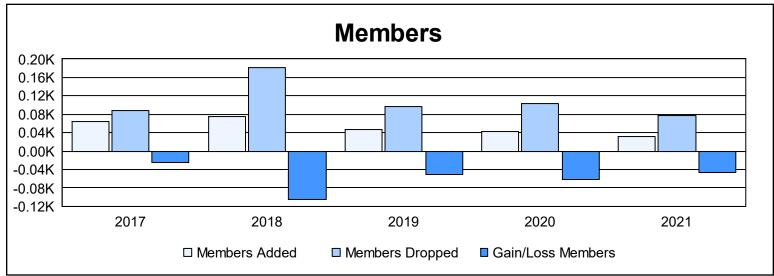
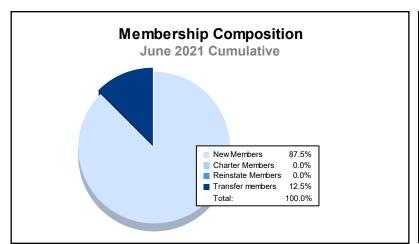
District 1 G

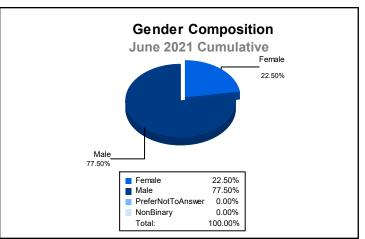
As of June 2021 Cumulative

Year	New Clubs	Dropped Clubs	Gain/ Loss Clubs	New Members	Charter Members	Reinstate Members	Transfer Members	Total Member Added	Total Members Dropped	Gain/ Loss Members
2016-2017	0	0	0	60	0	1	3	64	89	-25
2017-2018	0	3	-3	71	1	1	3	76	182	-106
2018-2019	0	1	-1	46	0	1	0	47	97	-50
2019-2020	0	2	-2	41	0	1	0	42	104	-62
2020-2021	0	0	0	28	0	0	4	32	78	-46
Average	0	1	-1	49	0	1	2	52	110	-58









MBR0065 Page 2 of 2 5/10/2022 2:53:35AM